

Welcome to the Partners in Excellence Workshop

This document has been reviewed by a CNS Dual Authority DC/RO and confirmed to be UNCLASSIFIED.

Name: Steven Aragon Date: 09/28/2022

CNS eDC/RO ID: 500108

UNCLASSIFIED

Reminders for Our Amarillo and Oak Ridge Participants

- No food or drink
- Please silence your phones and other electronic devices
- Exit doors
- Restrooms
- CNS as well as Small Business Development Center and Procurement Technical Assistance Center representatives are in attendance to answer your questions

Reminders for Our WebEx Participants

- You are muted and cannot unmute yourself.
- If you need assistance, please send a message to the Host via Chat.
- If your audio is not functioning, please call in using the information below.
- Keep these numbers accessible in case you loose connection.

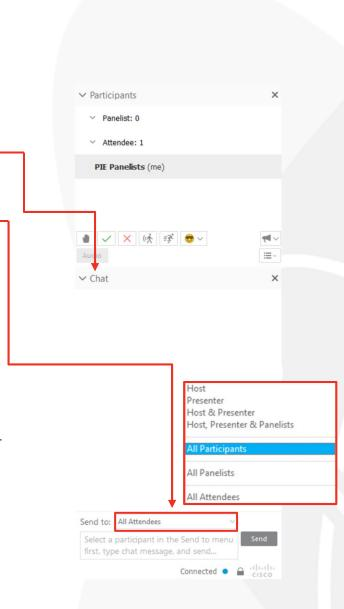
Phone Number: US Toll +1(415) 527-5035

Session Number: 2763 559 1459

Session Password: YJmV4t6mQ7H (95684866 from phones)

Chat Functions Within WebEx

- Under the Participants list, there will be a Chat menu (may be collapsed at the bottom—if so select "Chat" and the menu should be revealed)
- Selecting the "To" button within the Chat menu will designate who will receive your message
 - To all Participants: Everyone in the meeting will be able to view your chat message (Should not be used unless directed to)
 - To all Panelists: Only all Panelists will be able to view your chat message
 - To Host: Your message will only be visible to the Host
 - To Presenter: Only the individual currently presenting will be able to view your chat message
 - To Host and Presenter: The Host and the Presenter will be able to view your message
 - Selecting Individuals Name: Selecting an individual's name will make your chat message only visible to the individual that you have selected
 - Note: During our Q&A Session, questions should be sent to all <u>Panelists</u>. If questions are sent to another individual or group in the Chat menu, they may not be seen.



Safety is Our Top Priority

Safety Message: September is National Prepardness Month

- Businesses and their staff face a variety of hazards:
 - Natural hazards
 - Health hazards
 - Human-caused hazards
 - Technology-related hazards
- Be Ready:
 - Identify Your Risk
 - Develop A Plan
 - Take Action





Photo Source: https://www.ready.gov

Resource: https://www.ready.gov

Agenda

Time EDT	Time CDT	Agenda Item	Speaker	
2 p.m.	1 p.m.	Welcome	Greta Ownby, Y-12 Small Business Program Manager	
2:05 p.m.	1:05 p.m.	Opening Comments	Amy Wilson, Y-12 Deputy Site Manager Kennyr Steward, Pantex Deputy Site Manager	
2:15 p.m.	1:15 p.m.	CNS Construction & Design Opportunities	Robert (Bob) Noto, Senior Manager Security & Excess Facilities Disposition Projects (EFDP)	
2:35 p.m.	1:35 p.m.	CNS Procurement Forecast	Rick Hillert, Director CNS Procurement Operations	
2:55 p.m.	1:55 p.m.	Featured Construction Project Y-12 Firehouse – Geiger Brothers	Scott Massie, Chief Executive Officer Terry Spencer, Vice President – Operations East TN Geiger Brothers	
3:25 p.m.	2:25 p.m.	Subcontract Technical Representative (STR) Program	Mike Mulligan, CNS STR Program Lead	
3:35 p.m.	2:35 p.m.	PTAC Services & Sam.gov Update	Jutta Bangs, Procurement Counselor Procurement Technical Assistance Center	
3:50 p.m.	2:50 p.m.	Closing Remarks	Jason Eaton, Senior Director CNS Supply Chain Management	



Opening Comments

Amy Wilson

Amy. Wilson @pxy12.doe.gov

Y-12 National Security Complex
Deputy Site Manager





Opening Comments

Kenny Steward @pxy12.doe.gov
Pantex Deputy Site Manager






CNS Construction and Design Opportunities

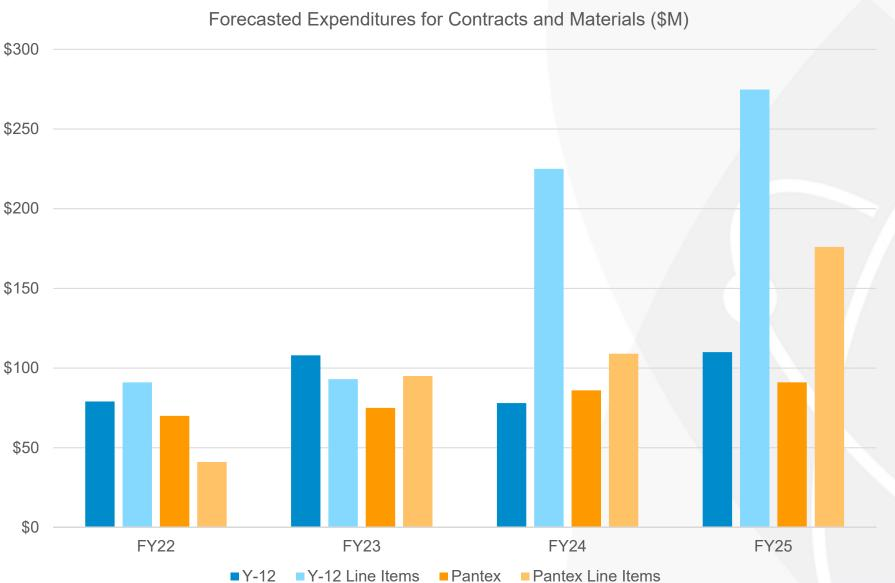
Robert (Bob) Noto

@pxy12.doe.gov

Senior Manager, Security & Excess Facilities Disposition Projects (EFDP)

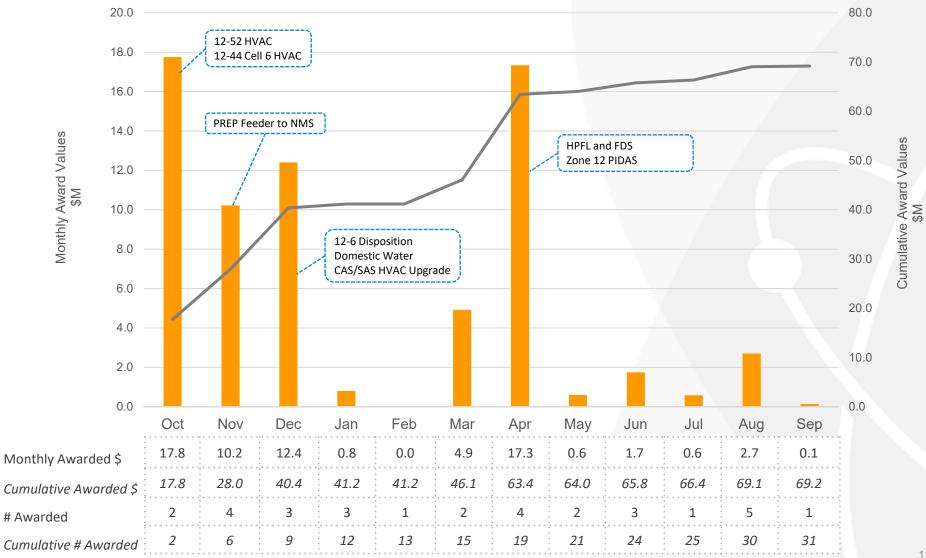


FY22 through FY25 Pantex & Y-12 Projections



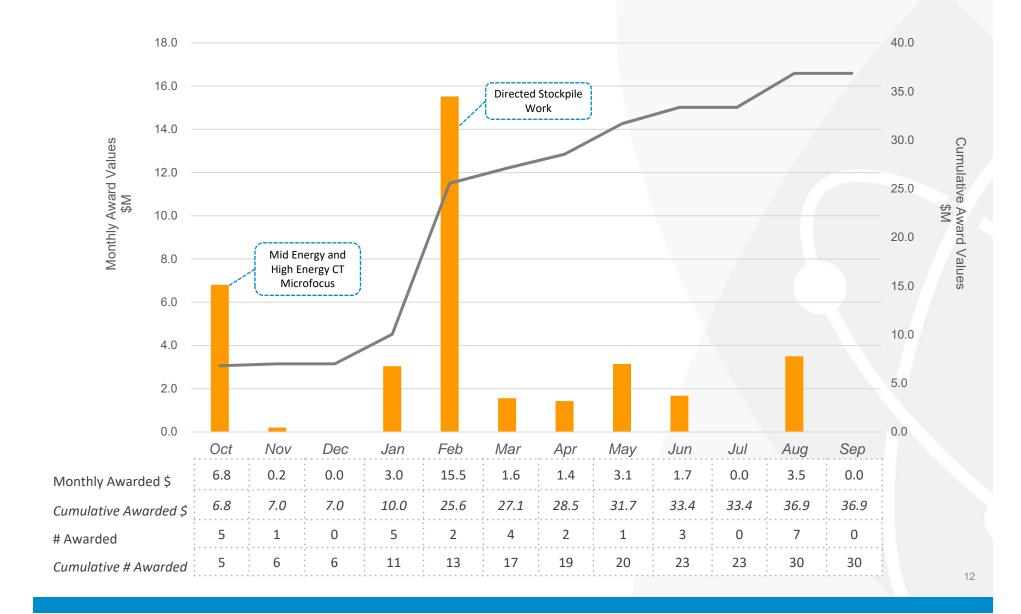
Pantex FY23 Procurement Awards

> 31 contract awards for equipment, design and construction contracts projected for FY23 estimated at \$69.2M



Y-12 FY23 Procurement Awards

> 30 contract awards for equipment, design and construction are forecasted in FY23 estimated at \$36M





Question & Answer

Please Submit Questions Using Index Cards or Via Chat in WebEx (Send to All Panelists)



CNS Procurement Forecast

Rick Hillert

Ricky.Hillert@pxy12.doe.gov

CNS Director Procurement Operations



Procurement Opportunities (Pantex) FY23 Q1&2

Project	Comp Type	Est Price	Est Date	Comment
Environmental Chambers & Equipment Skids	Small Business Setaside	\$250K - \$1Mil	Q2	Construction
CAS/SAS HVAC and UPS Upgrade	TBD	\$1 - \$3 Mil	Q1	Construction/Architect/ Engineering
Bldg. 12-121 5-CNC Saw Replacement (facility modification)	Small Business Setaside	\$250K - \$1Mil	Q2	Construction
Bldg. 12-121 5-Axis Mill (facility modification)	Small Business Setaside	\$250K - \$1Mil	Q2	Construction
Domestic Water Phase II - Water Plant to Tanks	Small Business Setaside	\$1M - \$10M	Q2	Construction
Special Tooling Nexus Mill	Small Business Setaside	\$250K - \$1M	Q2	Construction
Zone 4 Generator Load Bank	Small Business Setaside	\$1M - \$1M	Q2	Construction
Engineering Services	Full and Open	\$1M - \$10m	Q2	Services

Procurement Opportunities (Y-12) FY23 Q1&2

Project	Comp Type	Est Price	Est Date	Comment
Lithium Processing Facility HMG Furnace	TBD	\$1-2 Mil	Q1	Fabricated Equipment
D&D Basic Ordering Agreement	Full & Open	TBD	Q1	Construction
Systems/Digital Engineering BOA	Full and Open	\$1M - \$10m	Q2	Services
Engineering Services	Full and Open	\$1M - \$10m	Q2	Services
Possessing facility BOA	Full and Open	\$1M - \$10m	Q2	Services
Undefined Service and equipment purchases	TBD	\$250K - \$1 Mil	Q2	Requirements in review

Additional Forecast Details

CNS Procurement provides the forecast of subcontracting opportunities for FY2023.

• These requirements may be revised or cancelled, depending on program budget funding or departmental needs.

CNS Forecast Site

https://www.y12.doe.gov/suppliers/procurement/subcontracting/subcontracting-forecasts/cns-forecast

If you have questions or would like to express an interest in any of the opportunities listed in the previous slides, contact:

procurement@pantex.com (Pantex)
procurement@y12.doe.gov (Y-12)

System for Award Management (SAM)

- All Offerors must be registered with the System for Award Management (SAM.) Offerors not registered will be ineligible for award.
- SAM registrations have to be renewed annually
- To register or renew:
 - https://www.sam.gov
 - Call: (866) 606-8220
- For assistance (create an incident report or initiate a live chat) visit the Federal Services Desk at: https://www.fsd.gov.
- Initiate registration renewal no later than one month before expiration.
- To avoid delays, Register/Renew via sam.gov, not a third party.
- Free assistance is available through local Procurement Technical Assistance (PTAC) and Small Business Development Centers.
- Effective April 4, 2022, SAM and other federal government systems began using the Unique Entity Identifier (UEI) rather than DUNS. For information about this, and the impact on your sam.gov registration, visit: https://www.sam.gov/content/duns-uei



Question & Answer

Please Submit Questions Using Index Cards or Via Chat in WebEx (Send to All Panelists)



Introduction to Y-12 Firehouse Project & Geiger Brothers

Troy Cherry

Troy.Cherry@pxy12.doe.gov

Y-12 Procurement Projects & Production





Y-12 Firehouse Contractor: Geiger Brothers



Scott Massie

smassie@geigerbrothers.com

Chief Executive Officer





Building Relationships • Engineering Solutions



WHAT WE DO

- Construction
- Service & Maintenance
- Fabrication
- Engineered Solutions



MARKETS WE SERVE

- Nuclear
- Infrastructure
- Healthcare
- Commercial
- Educational
- Manufacturing
- Power
- Maintenance



CURRENT CLIENTS

Ohio University • The Ohio State University • Nationwide Children's Hospital • The Ohio State University Medical Center • OhioHealth • US Army Corp of Engineers • Department of Energy • Oak Ridge National Lab • Nationwide Arena • General Mills • Speyside Bourbon Cooperage • Grange Insurance • Battelle • Andelyn Biosciences • Nestle • Hilton Easton • Colgate Palmolive







SAFETY PROFESSIONALS



Signatory to over LOCAL UNIONS

REGISTERED
PROFESSIONAL
ENGINEERS



6 ENGINEERING INTERNS



What was started by J.A. Geiger in 1909 as a "one man and a truck" plumbing sole proprietorship has evolved over the last 100+ years into a full-service construction and engineering firm.



Current ownership purchases company



Geiger Brothers acquires King Contracting, Inc. and begins to offer full-service General Contracting.



Geiger Brothers established as a Mechanical Contractor in Logan, OH



Geiger Brothers relocates from Logan, OH to Jackson, OH



Awarded first of 18 construction and fabrication contracts for Depleted Uranium Hexafluoride (DUF6) project



OUR HISTORY



Awarded first project in Oak Ridge, TN for the UPF project with Bechtel Corporation



Electrical and controls work integrated for full-service capabilities in construction and service/maintenance



Geiger Brothers receives muti-year Mentor-Protégé contract with Fluor at DOE Portsmouth D&D



Opened branch offices in
Columbus, OH (to focus on
Service/Maintenance) and Oak
Ridge, TN (to explore other
opportunities in East Tennessee)

Geiger Brothers will transition to an employeeowned company (ESOP) to empower our team to lead us into the future



PRECONSTRUCTION - THE ROADMAP TO SUCCESS



- Historical Data Current Market Adjustments - Cost Validation
- Value Management and Market Intel (Commodities and Specialties)
- GMP's
- Early Procurement of Long Lead

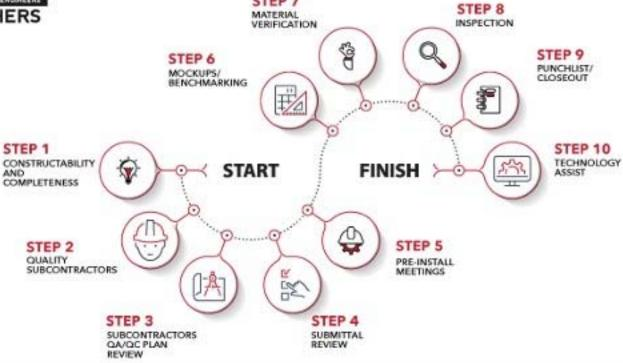


SUBCONTRACTING PROCUREMENT STRATEGIES

- Relationships Matter
 - Be A Trusted Partner & Vice-Versa
 - Resources Are Limited With Subcontractors
- Design-Assist Methodology
 - Use In Conjunction With Preconstruction
 - Mostly Utilized With MEP Trades
- Value-Based Subcontractor Selection
 - Safety-Quality-Schedule-Cost



10 STEPS TO A QUALITY PROJECT



STEP 7



WHEN THINGS DON'T GO WELL "NEVER LEAVE YOUR WINGMAN"

- · COVID-19
- Massive Supply Chain Disruptions
- Inflationary and Force Majeure Complications
- Skilled Labor Resource

To Succeed Together - Must Figure It Out Together



Y-12 FIREHOUSE

- Designed by BKV Group and H2M Teamed with MBI
- Cutting Edge Fire Station
 & Training Facility Allowing
 for 365/24/7 Operation



Houses First Responder Personnel:

- Firefighters
- Emergency Medical & Transport
- Hazardous Material Spills Mitigation
- Technical Rescue

32,000 SF Total Footprint:

- · 20 Bunk Rooms
- 9 Drive-Thru Bays
- State-Of-The-Art Fitness Room





Subcontractor Overview: approximate value of subcontracts issued \$15 Million

Local (Oak Ridge and Knoxville)

Hatfield (Concrete)

Barnhart (Steel Erection)

Wm. S. Trimble Company (Operable Wall Systems)

Miller Electric (Electric)

Hicks & Ingle (Fire Protection, Plumbing, HVAC)

C3 Industrial Blasting (Painting)

TJ Wies Contracting (Interior Partitions)

Kone (Elevators)

CTI and Associates, Inc. (Site Development & Utilities)

Action USA, LLC (Aluminum Storefront / Glazing)



Subcontractor Overview: approximate value of subcontracts issued \$15 Million

Outside Area Subcontractors

Smith Seckman Reid (MEP Systems Commissioning)
Nashville Office Interiors (Furnishings)
Harris Floor Covering (Flooring Systems)
Central Masonry (Masonry-Brick/CMU)
Carl T. Johnson (Roofing)

Steve Ward & Associates (Casework)

Marek Brothers Systems (Window Treatments)

Hartman Walsh (Specialty Concrete Floor Finishes)



Building Relationships • Engineering Solutions



Question & Answer

Please Submit Questions Using Index Cards or Via Chat in WebEx (Send to All Panelists)



Subcontract Management Program (SMP), A.K.A. the STR Program

Michael Mulligan

Michael.Mulligan @pxy12.doe.gov

Subcontract Management Program Lead



The Wedding Game

How Long Has Your Company Worked at Pantex and/or Y-12?

- 1 Year or Less
- Greater than 1 Year, Less than 2
- Greater than 2 Years, Less than 5
- 5 Years or More
- 10 Years or More
- 20 Years or More
- 35 Years or More
- 50 Years or More
- •65 Years or More
- 79 Years or More



Overview of STR Program

What It Is

- Establishes standards for technical oversight of CNS' subcontracts and task orders (TO's)
- From Initiation of the Purchase Req through Solicitation of Bids, Subcontract Award, Execution, and Closeout
- Holds Accountable the Roles, Responsibilities, and Authorities of CNS Personnel involved in subcontracted activities
- Establishes the Qualifications and Training Requirements applicable to the Roles within the SMP



Roles

- PR (Procurement Representative, a.k.a. Buyer, Subcontract Administrator):
 - Responsible for the subcontract administration of a Company subcontract, with technical input from the STR. The PR is the only Company individual, delegated the authority through Supply Chain Management, to make Company commitments and enter into a contract with a vendor (subcontractor) and make any changes or modifications to the subcontract on behalf of the Company.
- LSTR (Lead STR):
 - Supports SMPL in administering the SMP and serves as their respective department's STR point of contact to address subcontract management issues and administer Y-12- or Pantex-specific procedures and processes. Provides leadership and mentoring to other STRs within their department or group OR other STRs performing in a similar function, as needed. This is typically a supervisor or manager who is STR-qualified in their business unit.



Roles (cont.)

- STR (Subcontract Technical Representative):
 - STR2 (STR-Tier 2): Delegated authority by the PR to oversee subcontracts that typically do not require subcontractors to perform physical work on site and may consist of lower risk, light duty work activities. Service-type subcontracts with moderate to high risk may be appointed to a STR2 based on a requesting organization's needs, manager discretion, and the appointed individual's experience and background commensurate with the subcontract requirements. The STR2 is not trained or authorized to perform the duties of a STR1 (i.e. Construction-type subcontract duties).
 - STR1 (STR-Tier 1): Delegated authority by the PR to oversee subcontracts that require subcontractors to perform physical work on site and typically requires a work permit (e.g., requires interface between the Company's Divisions in the process of submitting and receiving Activity Hazard Analysis (AHA), permitting for utility locations, excavation/penetrations, Lock Out/Tag Out (LOTO). Typically oversees Construction-type subcontracts and work that can only be carried out by the exercise of special skills and care, that involves a risk of harm if done unskillfully or carelessly).





What Subcontracts Require Formal STR Appointments?



- Agreements of any dollar value that the work will be performed on-site (which includes any facilities leased or managed by CNS).
- High-risk, off-site agreements as defined in Company procedures. These are generally complex, expensive, fabricated equipment purchases, or agreements where the failure of an item could impact the environment, the safety, or the health of Company employees.
- Off-site agreements when milestone or progress payments are included.
- Agreements of any dollar value, if determined appropriate by the Procurement Representative, or the requestor's Senior Manager or Department Manager, based on the complexity of the agreement and risk.

What It Is NOT

- Not a 'Rubber Stamp Operation'
- Limitations to STR Authority (see *Technical Direction Clause* in Section F of subcontracts)
 - STR may provide written information to the Seller that assists in interpreting drawings, specifications, or technical portions of the work description.
 - STR may provide technical guidance to the Seller as long as the advice does not result in a change to the subcontract.
 - Technical direction must be within the scope of work/specification stated in the subcontract. The STR does not have the authority to, and may not, issue any technical direction that:
 - Constitutes an assignment of additional work outside the Statement of Work/Specification
 - Constitutes a change as defined in the "Changes" clause
 - In any manner causes an increase or decrease in the agreement price or total estimated cost, the fee (if any), or the time required for Agreement performance
 - Changes any of the expressed terms, conditions or specifications of the Agreement or;
 - Interferes with the Seller's right to perform in accordance with terms and conditions of the Agreement
- **Bottom Line:** All technical direction shall be issued in writing by the STR. Any recommended changes to the subcontract must pass through the PR who can authorize formal subcontract modifications.



Working with STRs

How STRs are Assigned

- If the subcontract requires a formal STR Appointment, the requesting organization (that creates the purchase requisition) will nominate someone from their organization who is STR-qualified (either Tier-2 or Tier-1).
- Depending on the requirements of the subcontract, STRs may be involved with some, most, or all of these steps in the Procurement Process:
 - 1. Identify requirement & procurement planning
 - 2. Prepare specification & Statement of Work
 - Assemble purchase request documents
 - 4. Pre-bid conference
 - 5. Evaluate proposals
 - 6. Post-award orientation & subcontract administration
 - Quality assurance
 - 8. Property control / acceptance
 - 9. Payment and accounting
 - 10. Subcontract modifications
 - 11. Closeout



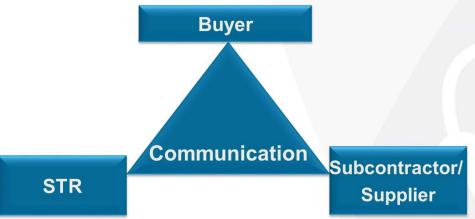
Why CNS Has STRs

Their Purpose

• To provide technical oversight of CNS' subcontracts and task orders (TO's).

Your Working Relationship

• "Think Communication Triangle . . ."



The Communication Triangle

 Only the Procurement Representative and the STR should communicate with the subcontractor/supplier. Other interested/involved parties <u>must not</u> provide technical or business instruction to the supplier.





Question & Answer

Please Submit Questions Using Index Cards or Via Chat in WebEx (Send to All Panelists)



Procurement Technical Assistance Center (PTAC) & SAM.gov Update



PROCUREMENT TECHNICAL ASSISTANCE CENTER (PTAC)

Brought to you by UT PTAC







Who We Are

- PTAC is funded, in part, by the U.S.
 Department of Defense and is administered through a cooperative agreement with the Defense Logistics Agency.
- PTAC services are delivered to you at no charge.













Debbie Barber debbie.barber@Tennessee.edu



Jutta Bangs jutta.bangs@Tennessee.edu



Veronica Clark veronica.clark@Tennessee.edu



Russell Toone
russell.toone@Tennessee.edu
SBIR/STTR Innovation Specialist



Paul
Middlebrooks
paul.middlebrooks@Tennessee.edu





- Counseling on all matters related to government contracting (local, State, and Federal – all agencies).
- Training on how to get started, and advanced topics.
- Conferences for specific industries (construction, manufacturing, etc.) or specialty topics.
- Bid Opportunity Searches, hands-on assistance with websites and databases.







- Referrals to 3rd party providers where needed.
- Contract Solicitation
 Review, how to analyze and
 make go/no-go decision.
- Federal Acquisition
 Regulations (FAR),
 understand and comply.
- Marketing Strategy, help with tools like capability statements, elevator pitches, and capability briefings.







- CMMC (DoD requirement)
- Cyber security compliance
- Innovation support SBIR/STTR
- Small business certifications [8(a), HUBZone, EDWOSB/ WOSB, Vets First]
- State of TN certifications GoDBE
- Manufacturers (specific assistance, esp. for DoD work)

Specialty areas of service



















94 center

300 office

Find your local FIAC outside of Tennessee at: www.aptac-us.org



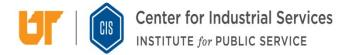








System for Award Management











What Changed with the Unique Entity ID and Entity Validation (1 of 3)

As of April 4, 2022, the federal government stopped using the DUNS Number to identify entities.

- The Unique Entity ID is now the authoritative identifier
- DUNS Number is not available in IAE systems
- Because you get a Unique Entity ID in SAM.gov—the DUNS Number is no longer required for federal award purposes
- If you need to update your legal business name, address, etc. you now make the changes in SAM.gov



Source: GSA





What Changed with the Unique Entity ID and Entity Validation (2 of 3)

At that same time, SAM.gov changed providers for entity validation services (EVS).

- Validating an entity's unique legal business name and physical address has alway been a part of registration in SAM.gov. The EVS independently verifies the uniqueness of an entity.
- Before April 2022, it was done outside of the system. Now it is done within SAM.gov.
- Updates to an entity's legal business name and physical address are now done in SAM.gov.
- Some entities that were validated prior to this change do not have their information in the new database.







What Changed with the Unique Entity ID and Entity Validation (3 of 3)

The reasons for validation have not changed.

Validation is required when you:

- register an entity
- renew your entity registration each year
- get a Unique Entity ID, and
- update or change your entity's name or address

Entities whose information is not showing up or not showing up correctly in SAM.gov need to provide documentation to verify their correct entity information.



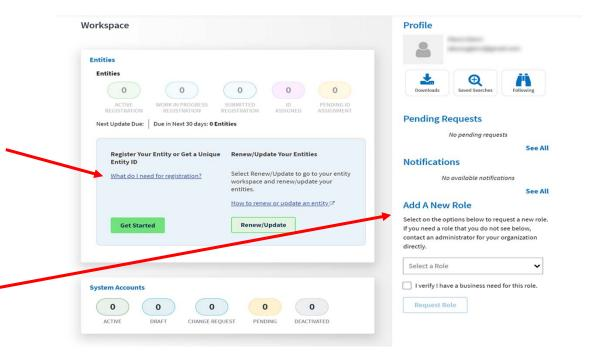




When a non-federal user gets a SAM.gov account, this is what your Workspace looks like.

If you've never registered before, go this this link, "What do I need for registration?"

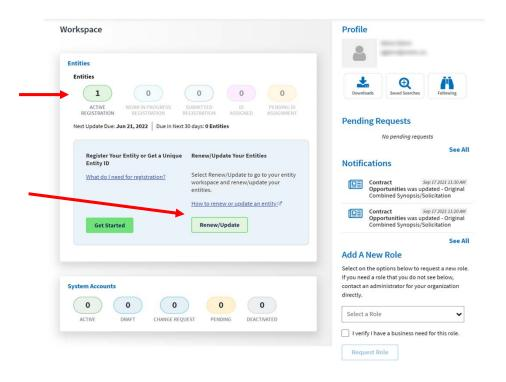
If you are with an entity that has a registration and are not authorized to update the registration, use the "Add a New Role" form to request authorization from your entity administrator.





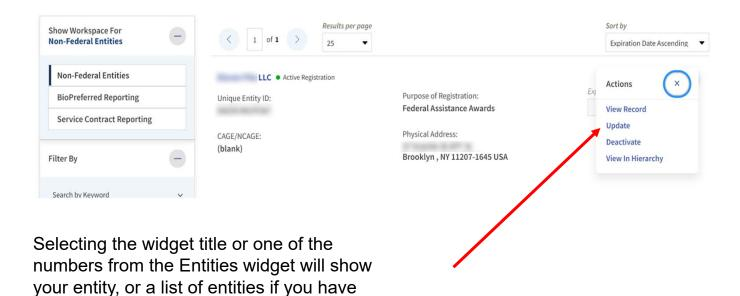


If you need to update information on your registration or do your annual renewal, you can select the number in the bubble or select the "Renew/Update" button.



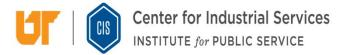






To update or renew, select the button with the three vertical dots, then choose "Update."

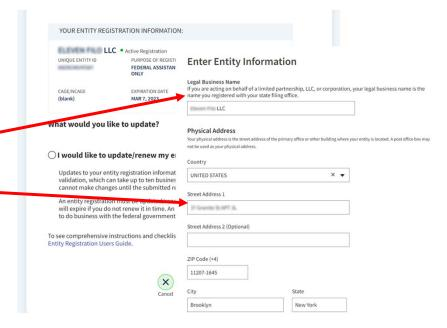
more than one.





Then, your entity information as it is currently in SAM.gov will populate in the name and address fields.

Make your updates to your entity information here, if it has changed. Then, select "Next."



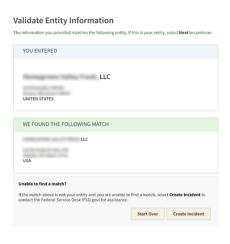




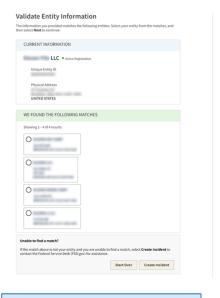
Then, the EVS will check your entity information. The system could return an exact match, multiple similar matches, or no match.



No Match



Exact Match



Multiple Matches





If the system returns an exact match, and all of the information showing is correct for your entity, select "Next" to continue updating the rest of your registration.

If something is incorrect or out of date, you must select the "Create Incident" button on the page.

Do not try to validate other combinations of information to find a match if you already submitted the correct information the first time.

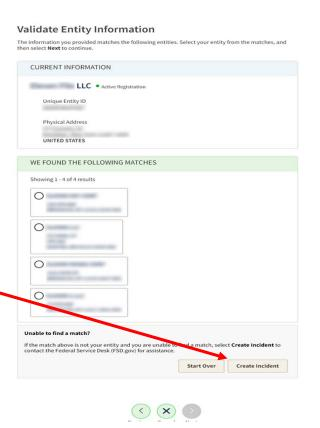
Validate Entity Information The information you provided matches the following entity. If this is your entity, select Next to continue. YOU ENTERED LLC UNITED STATES WE FOUND THE FOLLOWING MATCH LLC Usa Unable to find a match? If the match above is not your entity and you are unable to find a match, select Create Incident to contact the Federal Service Desk (FSD.gov) for assistance. Start Over Create Incident





If the system returns multiple matches, and one of the matches is your correct entity information, select it and then select "Next" to continue updating the rest of your registration.

If something is incorrect or out of date, you must select the "Create Incident" button on the page.



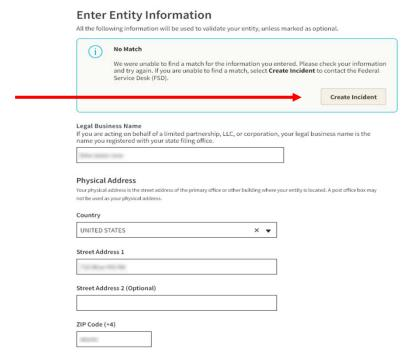
Multiple Matches







If the system can't find a match, you must select the "Create Incident" button on the page.



No Match

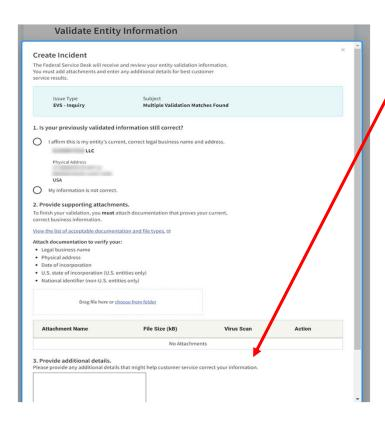




Selecting the "Create Incident" button gives you this form*.

You must attach documents to this form that prove your current, correct entity information.


*This form could look slightly different depending on when in the validation process you opened it. The requirement to attach documents that prove your information is the same.



In the text box below the area for uploading documents, clearly state what is incorrect about the match(es) found, describe which part of your information is not showing up correctly, or that no matches were found.

Provide the correct name, address, and other data you are documenting. List which documents validate which piece of your entity information.

Provide as much detail as possible to help the validation agents resolve the issue.





Documents to Validate Legal Business Name and Physical Address

Entity Type	Attach These Acceptable Documents (examples)	Unacceptable Documents - Do Not Attach
All Entities	 Certified copies of the following: Share certificates Articles of organization/incorporation Tax returns/filings* Certificate of formation Articles of formation Certificate of organization Utility bills Bank statements* "Doing business as" documentation Stock ownership Employer Identification Number documentation from IRS Tax ID confirmation documents from IRS Company bylaws Operating agreements Non-expired driver's license (does not need to be a REAL ID)—sole proprietors and individuals doing-business-as only 	 Applications you submitted without evidence of receipt or approval from an authority Your own documents that have not been stamped or verified by an authority Screenshots from SAM.gov, dla.CAGE.mil, or any other government system that stores your name and address Federal contract or grant award documents DUNS profiles Notarized entity administrator letters IRS form W-9 (request for Taxpayer Identification Number) and IRS form SS4 (application for an Employer Identification Number) Leases Passports, unless they include the current physical address





Documents to Validate State and Date of Incorporation

Entity Type	Attach These Acceptable Documents (examples)	Unacceptable Documents - Do Not Attach
 All Entities Located in the U.S. Tribal Governments U.S. Territories 	 Anything from the Legal Business Name list that also includes the state and date of incorporation Entities that are not incorporated may be able to submit other documentation. 	 Applications you submitted without evidence of receipt/approval from an authority Your own documents that have not been stamped/verified by an authority Screenshots from SAM.gov, dla.CAGE.mil, or any other government system that stores your name and address DUNS profiles Federal contract or grant award documents Notarized entity administrator letters IRS form W-9 (request for Taxpayer Identification Number) and IRS form SS4 (application for an Employer Identification Number) Leases
International Entities	 Anything from the Legal Business Name list that also includes the country and date of incorporation Entities that are not incorporated may be able to submit other documentation. 	





What happens next, after I submit my incident for validation?

- If your information in SAM.gov needs to be corrected, you will be redirected to your Entities Workspace.
- If you affirm your previously validated information is still correct, you will be able to continue with registration or an update after submitting your documentation with your incident.
- In your Entities Workspace, there will be an "FSD Incident" link under the entity you are trying to validate. Use the "View" button to view your issue.
- If you receive a request for additional documentation, you must add it here, through the SAM.gov Workspace, not FSD.gov.

How do I check the status of my entity validation incident?

- Check your email. An email with your FSD incident number was sent to your inbox when you created your incident. Keep this email to reference your incident, and respond promptly to any requests from the entity validation team handling your incident.
- Look at your Entities Workspace in SAM.gov. You can attach any further required documentation in your Workspace or view your original request.



@





DO NOT DO THIS

- Do not call or chat the helpdesk at FSD.gov.
 Our agents cannot respond to validation issues
 over the phone or chat. Do not contact the GSA
 or award representatives. Only the agents
 receiving incident tickets from the SAM.gov site
 can validate your entity. They will communicate
 with you via your incident ticket by email only.
- Do not submit multiple validation tickets for the same issue. Creating multiple incidents does not expedite our handling of your incident and actually slows down the overall process. Incidents are processed in the order received.



Please be aware, there are delays in resolving open entity validation tickets at SAM.gov.

We are closely monitoring the situation and are working to address each ticket as quickly and efficiently as possible.

This is our top priority and will continue to be so until all validation requests are addressed.



All communication about your incident are handled <u>by email</u> by the agents on the EVS team.

Agents at FSD.gov cannot:

- provide incident status
- view documents submitted
- escalate your incident









- Even entities already in SAM have to validate their entity again.
- Renew your SAM account at least 6 weeks prior to the date of expiration.
- Gather documents needed to validate, just in case.
- Update your capability statement to show the UEI, not DUNS number!

- To update your SBA Profile (aka SBA Supplemental Pages), you need to now create a GLS account.
- Via this GLS account you can update your SBA Profile (was done in SAM previously).
- Contact your local PTAC office to assist you with SAM and the SBA Profile!







Question & Answer

Please Submit Questions Using Index Cards or Via Chat in WebEx (Send to All Panelists)



Closing Comments

Jason Eaton

Jason. Eaton @pxy12.doe.gov Senior Director CNS Supply Chain Management



Small Business Program Managers

Y-12 National Security Complex Pantex Plant

Greta Ownby Randy Crawford

Greta.Ownby@pxy12.doe.gov Randy.Crawford@pxy12.doe.gov



Copyright Notice

This document has been authored by Consolidated Nuclear Security, LLC, a contractor of the U.S. Government under contract DE-NA0001942, or a subcontractor thereof. Accordingly, the U.S. Government retains a paid-up, nonexclusive, irrevocable, worldwide license to publish or reproduce the published form of this contribution, prepare derivative works, distribute copies to the public, and perform publicly and display publicly, or allow others to do so, for U. S. Government purposes.

Disclaimer

This work of authorship and those incorporated herein were prepared by Consolidated Nuclear Security, LLC (CNS) as accounts of work sponsored by an agency of the United States Government under Contract DE-NA0001942. Neither the United States Government nor any agency thereof, nor CNS, nor any of their employees, makes any warranty, express or implied, or assumes any legal liability or responsibility to any non-governmental recipient hereof for the accuracy, completeness, use made, or usefulness of any information, apparatus, product, or process disclosed, or represents that its use would not infringe privately owned rights. Reference herein to any specific commercial product, process, or service by trade name, trademark, manufacturer, or otherwise, does not necessarily constitute or imply its endorsement, recommendation, or favoring by the United States Government or any agency or contractor thereof. The views and opinions of authors expressed herein do not necessarily state or reflect those of the United States Government or any agency or contractor (other than the authors) thereof